Afr. J. Food Agric. Nutr. D	Dev. 2024; 24(3): 25919-259	10.18697/ajfand.128.24650	
Data	Submitted	Accepted	Published
Date	11 <sup>th</sup> March 2024	20 <sup>th</sup> March 2024	6 <sup>th</sup> April 2024

# IMPACT OF COVID-19 ON AGRI-FOOD SYSTEMS: AN ASSESSMENT OF ACTORS ALONG THE FOOD VALUE CHAIN IN ETHIOPIA, UGANDA, NIGERIA AND MALI

Oluoch M<sup>1\*</sup>, Idowu O<sup>2</sup>, Nakakawa F<sup>3</sup>, Aoga A<sup>4</sup>, Minass G<sup>1</sup>, Gambo A<sup>2</sup>, Miko S<sup>2</sup>, Bbemba J<sup>3</sup>, Nyamutale R<sup>3</sup>, Dagnoko S<sup>4</sup>, Mengistu F<sup>1</sup>, Tadesse E<sup>1</sup>, Hanai J<sup>5</sup> and M Kitanaka<sup>5</sup>



**Mel Oluoch** 



<sup>\*</sup>Corresponding author email: <a href="mailto:mel.oluoch@saa-safe.org">mel.oluoch@saa-safe.org</a>

<sup>&</sup>lt;sup>1</sup>Sasakawa Africa Association, Addis Ababa, Ethiopia

<sup>&</sup>lt;sup>2</sup>Sasakawa Africa Association, Kano, Nigeria

<sup>&</sup>lt;sup>3</sup>Sasakawa Africa Association, Kampala, Uganda

<sup>&</sup>lt;sup>4</sup>Sasakawa Africa Association, Bamako, Mali

<sup>&</sup>lt;sup>5</sup>Sasakawa Africa Association, Tokyo, Japan



# Volume 24 No. 3 March 2024



#### **ABSTRACT**

Food security in Africa was impacted as a result of supply chain disruptions and government lockdowns brought on by the Coronavirus Disease of 2019 (COVID-19) pandemic. With participation from important actors in the agricultural value chain, the Sasakawa Africa Association (SAA) assessed the effect of COVID-19 on agri-food system in Ethiopia, Mali, Nigeria, and Uganda. Farmers, agro-processors, private service providers, off-takers and merchants, input dealers, and Ministry of Agriculture Extension service personnel are among the value chain actors that took part in the study. The survey, which was held from April 13 to April 16, 2020, used semi-structured tools and questionnaires aimed at the different stakeholders. The study used a cluster sample technique. The data were analyzed using SPSS software, which included frequency counts, percentages, rank correlation, and categorical regression. Based on the severity of the lockdowns associated to COVID-19, the survey found that the outcomes differed by country. The analysis shows a negative association between e-extension and education during the COVID-19 epidemic, but a high and positive correlation (p < 0.01) between extension services and postharvest services, as well as credit availability. Factors such as transportation, labor availability, price fluctuations, output market activity, loan availability, and food and nutrition security were significantly and positively correlated with COVID-19 awareness. Additionally, the respondents indicated that price changes were favourably correlated with labour availability and transportation, and that farming activities were significantly and positively correlated with food and nutrition security, labour availability. and the output market. According to the perspective data collected in every country during the COVID-19 epidemic, postharvest services, agricultural input activities, and food and nutrition security all heavily relied on extension services, with postharvest services having a negative correlation with extension services. The results of the analysis show that COVID-19 impacted several variables that are associated with extension services across the four countries. For instance, the R2 value of the relationship between value chain variables and extension service delivery across Mali (0.485), Nigeria (0.621), Ethiopia (0.426), Uganda (0.529), and the combined countries (0.511) indicates that the variation of the dependent variables can account for 48.5% of the variation in the values of the independent variable (extension service delivery) in Mali, 62.1% in Nigeria, 42.6% in Ethiopia, 52.9% in Uganda, and 51.1% in the combined countries. Farmers' access to agricultural labour, credit services, inputs for agriculture, and output markets was restricted by the ban on travel and social gatherings. Smallholder farmers should employ digital solutions more to strengthen the agricultural value chain's actors' resilience against potential pandemics or conflicts, according to the study's implications for extension services. This will reduce the requirement for extensive personal touch and travel in the delivery of extension services. The study also highlights how crucial it is for extension services to show tangible outcomes and benefits in order to increase farming communities' and value chain actors' resilience in any difficult circumstances.

**Key words:** COVID-19, food systems, extension services, value chain actors, output markets





Volume 24 No. 3 March 2024



#### INTRODUCTION

The COVID-19 pandemic has significantly impacted the global economy, particularly Africa, with the agricultural sector playing a crucial role. The crisis has led to rising food costs and limited food supply, making it difficult to adjust and potentially causing a global food security catastrophe. Africa faces issues like decreased tourism, supply chain disruptions, and trade slowdowns. Governments face numerous challenges in mitigating the pandemic's effects, safeguarding livelihoods, and ensuring adequate food supply.

The COVID-19 pandemic has impacted African nations differently, with millions losing their means of subsistence and GDP predicted to decrease by 1.6%. The International Food Policy Research Institute (IFPRI) estimated that the global economic downturn could lead to over 140 million people becoming impoverished. The International Monetary Fund (IMF) also predicted a global recession, leading to food insecurity due to trade-related distortions and price spikes. Food exports from African nations were expected to fall by 3% in the worst-case scenario, resulting in a 1.4% contraction in the region's GDP [1]. The COVID-19 pandemic significantly impacted African nations' export earnings, particularly food items, due to lockdowns, travel bans, and health precautions. This led to delayed and higher export costs, and influenced consumer behavior and export trends. The pandemic underscored the importance of maintaining economic ties to minimize food supply disruptions. Food and nutrition security suffered directly as a result of COVID-19. Because of the pandemic, there was a rise in the incidence of poor nutrition as a result of altered consumption patterns and a loss of purchasing capacity [2, 3]. According to Beltrami [4], COVID-19 would cause an economic collapse in nations that depend heavily on imports of gasoline and food because imports would be more expensive and export revenue would be significantly lower. According to Nkanjeni [3], "Africans' purchasing power was eventually affected as a result of employment dropouts, income loss, and risk aversion behaviors." According to Hall [5], how each nation responds to the pandemic will decide how it affects food security and the resilience of livelihoods.

The COVID-19 transmission trajectory and scale in Africa remain unknown due to insufficient testing. With 258,884 deaths and 12,860,287 official cases [6, 7], governments prioritize minimizing the spread while focusing on economic well-being, food security, and nutrition. The pandemic has had a greater impact on agriculture than previous Ebola outbreaks in Uganda, the Democratic Republic of the Congo, Liberia, Sierra Leone, and Guinea. Restrictive measures, such as lockdowns and travel bans, have disrupted the region's educational system. COVID-19's severe effects on Africa, exacerbated by high poverty rates, inadequate healthcare systems, and densely populated cities, may lead to further





declines in agricultural productivity and economic impact. The global South, particularly Africa, is most vulnerable to the effects of rising food costs and restricted supply, which could lead to a worldwide food security crisis if not addressed promptly. To prevent disruptions, policies should ensure access to food and nutrition, establish social safety nets, reduce obstacles to the safe movement and transportation, and maintain open trade routes for food and agriculture.

The Sasakawa Africa Association conducted an analysis of the COVID-19 pandemic's impact on African agricultural and food systems, in collaboration with their network of extension and advisory services actors throughout the agriculture value chain. The analysis aimed to determine the pandemic's impact on food systems and to ascertain whether rural producers and the input and output market systems have appropriate extension services during the government lockdowns associated with the pandemic.

# Objective of the study

The study aimed to assess the impact of COVID-19 related challenges on food systems in African countries, focusing on the agricultural value chain, public awareness, and mitigation strategies. It also examined the functionality of input and output systems and their interaction with extension and advisory services.

#### **MATERIALS AND METHODS**

# Study area

The study was conducted in the SAA intervention zones in Ethiopia, Mali, Nigeria and Uganda.

# Research Design

The study utilized a cross-sectional research design, utilizing a phone survey and the Rapid Assessment Procedure. This approach combined elements from various approaches and critical elements, incorporating established implementation science frameworks into data collection and analysis [8]. Rapid Assessment is a brief, topic-specific collection of data from international development fields, typically conducted within 10 minutes or less. Rapid assessment is a team-based qualitative inquiry that uses triangulation, iterative data analysis, and additional data collection to quickly understand a situation from an insider's perspective [11]. It is ideal for practical outreach work because of its small scope and is used when time and resources are limited [10, 12].

# Population of Study, Sampling procedure and sample size

The study surveyed various stakeholders in the agriculture value chain, including farmers, off-takers/traders, input dealers, Agriculture extension personnel, private service providers, agro-processors, financial services, and development partners.



Geographically, the assessment was carried out among the stakeholders in SAA operational regions/districts in Ethiopia, Nigeria, Mali and Uganda. The study used cluster sampling, selecting stakeholders based on geographical locations, institutions, and respondents. The study controlled frame error by excluding administrative and support staff, and eliminated selection error by focusing only on those involved in the activities. The sample size was 360, with 80% male and 20% female, with varying proportions across Ethiopia (98), Mali (89), Nigeria (83), and Uganda (90) (Tables 1 and 2).

#### **Data collection**

A semi-structured questionnaire was used to gather data on socio-economic characteristics, COVID-19 awareness, knowledge, agricultural extension services, impact on input and output demand, and supply activities and mitigation measures. The instrument's validity was tested by comparing stakeholders' assessments of the same food system in the same country. SAA staff and thematic coordinators administered a questionnaire through telephone, e-mails, WhatsApp and skype from April 13-16, 2020, aiming to gather stakeholder responses on specific objectives through various communication methods.

#### **RESULTS AND DISCUSSIONS**

# Socio-economic characteristics of respondents

Among the sample respondents, 80% of them were male, 50% between 30 and 50 years old, and 40% above 50 years old. The majority have tertiary education, possibly due to a skewness associated with the selection of the ministry of agriculture staff as part of the respondents (Figure 1). The sample structure selection, however, highlights the low proportion of women, and age groups involved in agricultural enterprises, and education levels [13].

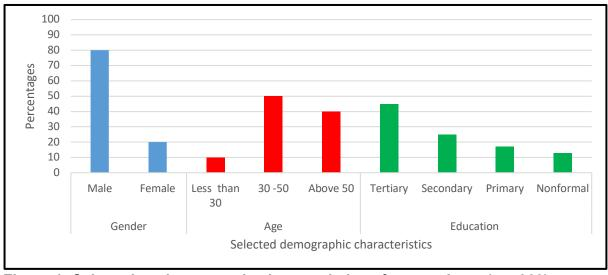


Figure 1: Selected socio economic characteristics of respondents (n = 360)





# Respondents' awareness on the COVID-19 pandemic

Table 2 shows that extension officers and Agriculture Ministry representatives have a higher knowledge of COVID-19 preventive measures, including hand washing, maintaining social distance, and abstaining from coughing, spitting, and sneezing. These precautions were prototypes for guidelines and methods published by the World Health Organization during the outbreak [14]. IFPRI [13] and WHO [14] suggest social distancing, handwashing, and avoiding coughing, spitting, and sneezing as effective strategies to prevent COVID-19 spread.

# Perceptions on overall effect of COVID-19 on the agricultural sector

The quick assessment of COVID-19's effects on African food systems is presented in Table 3, focusing on various aspects of the value-chain such as the agricultural sector's state, farmers' impact, extension services, input and output markets, and off-takers' influence. The responses were disaggregated by country. COVID-19's effects differed by country. Based on the severity of the government lockdowns in each country—Uganda having the strictest lockdowns.

The pandemic significantly impacted the agriculture industry, limiting farmers' access to financial services, farm labor markets, and agricultural inputs (such as seed, fertilizer, and agrochemicals). The restrictions also hindered agricultural extension services, which curtailed farmers' access to capacity building, potentially affecting crop production and productivity, endangering Africa's food security and nutrition. The pandemic significantly impacted Nigeria's agricultural value chain, impacting training farmers and extension agents (84%), labor availability (68%), input availability, access, and distribution (92%), and food security and nutrition (78%). In Uganda, stakeholders were generally aware of the disease and preventive measures, largely through media, including radio, TV, social media, and community announcements (Table 3).

The government's standard operating procedures significantly impacted agricultural activities (100%), farmer trainings (75%), input availability and access (75%), output markets (63%), and food and nutrition security (50%) (Table 3). However, stakeholders were unaware of additional precautions, such as staying away from gatherings, reporting suspicious patients, wearing face masks, and using hand sanitizers, and thus highlighting the need for behavior modification and communication tactics.

Ethiopian farmers faced COVID-19 risks due to lack of access to credit services, extension services, input/output market access, and sufficient awareness, posing a threat to food and nutrition security and agricultural productivity (Table 3). The COVID-19 pandemic significantly impacted the provision of extension and advisory services for agriculture in Mali.





#### Effect on the farming communities

Table 3 shows the impact of COVID-19 on farmers in Nigeria, Uganda, Ethiopia, and Mali. Nigeria faced challenges in accessing pre- or post-harvest handling services (71%), farms (88%), extension services, and trainings (83%). Some 95% of farmers reported higher input prices, while 90% had limited access to labor, transportation services, and output markets. Ugandan farmers faced restricted access to inputs (100%), sales (86%), higher input prices (42%), transaction costs (29%), delayed delivery on imported inputs (29%), delayed debtor payment and higher food prices (33%), and increased producer prices for rice, beans, and maize (49%, 36%, and 14%, respectively).

Volume 24 No. 3 March 2024

Over 75% of Ethiopian farmers anticipated limited labor availability due to the COVID-19 pandemic, with 83% unable to access technical assistance and training. The Extension agents (EAs) (51%) were unable to provide training to farmers, 43% of the EAs were only able to assist 6% of farmers in accessing loans or inputs. The pandemic also hindered the transfer of information, skills, and knowledge to Extension Agents and farmers, hindered the implementation of community work campaigns like building canals for conserving water and soil, and stopped farmer group planning and resource mobilization efforts. The pandemic also made it more challenging for 55% of farmers to obtain inputs such as seed, fertilizer, and agrochemicals (Table 3).

The COVID-19 pandemic in Mali significantly impacted farmers' access to extension services (81%), farming activities (81%, labor availability (90%), postharvest activities (52%), input stock (40%), and output market access (100%). Furthermore, the pandemic caused a disruption to the regular schedule of the major planting season. The closure of borders with neighboring countries limited trade opportunities, such as access to imported agricultural inputs like fertilizers, agrochemicals, and vegetable seeds, leading to delays in agricultural activities (Table 3).

# Effect on access to agricultural inputs

COVID-19's main effects on agricultural input activities were limited sales (74%), limited stock (58%), and scarcity (92%) (Table 3). Government limitations and mobility restrictions may have disrupted food supply systems, leading to a lack of market for agricultural chemicals and delayed input supply. According to reports from IFPRI [13], the OECD [14], and the WTO [15], mobility restrictions during COVID-19 might have the unintended consequence of upsetting food supply systems. Agro-dealer merchants in Ethiopia were frustrated by the lack of a market for agricultural chemicals and the inability of importers to provide timely inputs (Table 3).





The pandemic significantly impacted Nigeria's agricultural input distribution, accessibility, and availability, leading to increased costs and supply delays even after normalcy returned. In Uganda, limited stock and sales of targeted inputs were reported (68%), with transportation limitations making it difficult to obtain inputs. All respondents reported a shortage or restricted supply of inputs. On the other hand, eighty-two percent of Malians experienced a decline in commerce and sales due to the epidemic, disrupting the major agricultural season and activities, and potentially affecting cropping campaign performance (Table 3).

# Effect on agricultural extension service delivery

COVID-19 has significantly impacted Extension services, causing reduced monitoring and technical support for farmers (70%), higher service delivery costs (58%), and discontinuation of activities (such as trainings, demonstrations, and data collection) (48%). These constraints were largely due to lockdown measures and non-implementation of development operations by governments (Table 3). AFAAS [16] and AESA [17] have reported that COVID-19 caused an interruption in extension services. Ethiopian Development agents (51%) faced challenges in providing extension services due to mobility constraints, staff shortages, and access to transportation services. They struggled with on-site technical support (43%), loan assistance (6%), and planning community rural development campaigns. In Mali, The COVID-19 pandemic disrupted agricultural extension services, limiting farmers' access to technology and oversight. (Table 3). Nigeria's Extension agents believe they could have used the e-extension system more successfully with internet connectivity. However, only 44% of respondents believe e-extension helped overcome pandemic limitations. In Uganda, limited access to extension services was due to restrictions on movements and banned gatherings. 75% of respondents believe farmers' suspension of activities was due to inadequate monitoring and service provision (Table 3).

The Mali Ministry of Agriculture confirmed that COVID-19 significantly impacted crop yield and production, with 92% of respondents stating this. Factors affected include face-to-face training (77%), capacity building of extension agents and farmers (85%), and access to high-quality seed (100%). E-extension was mentioned as a solution (85%). Travel restrictions have also reduced labor availability in farms, potentially leading to increased unemployment in rural areas and resulting in low crop productivity and production (Table 3).

# Effect on output markets

The pandemic significantly impacted output markets, leading to limited stock (60%), produce scarcity (58%), high transport costs (42%), restricted market access (40%), business closures (33%), and income decline (39%), primarily due





to nationwide curfews and movement restrictions (Table 3). Similar trends presented by IFPRI, OECD, and WTO [13, 14, 15] corroborate these conclusions.

COVID-19 has significantly impacted off-takers' output markets in Nigeria, with 56% having limited input supply, 60% experiencing poor market demand, 48% experiencing increased grain product costs, fewer markets (42%), increased input costs (23%), and limited transportation (51%) (Table 3). Uganda's output markets faced challenges due to high transportation costs (83%), resulting in increased transaction costs, lack of produce (67%), and closed traders (67%), affecting households' access to meals and food variety. Ethiopian agribusinesses faced significant challenges due to government-imposed movement restrictions, with 55% of output traders stating their grain stock was insufficient (Table 3).

# **Effect on Food and Nutrition Security**

The study reveals that over 70% of stakeholders in Ethiopia and Uganda believe COVID-19 will impact food security, compared to 80% in Nigeria and Mali (Figure 2). This aligns with previous studies which anticipated the impact, suggesting reduced food rations, poor nutrient consumption, and fewer daily meals may have jeopardized food security.

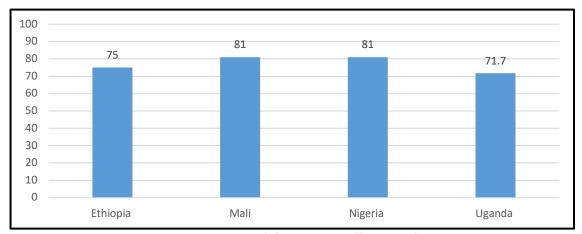


Figure 2: Percentage response on COVID-19s effect on food and nutrition security

# Effect on postharvest and agro-processing services

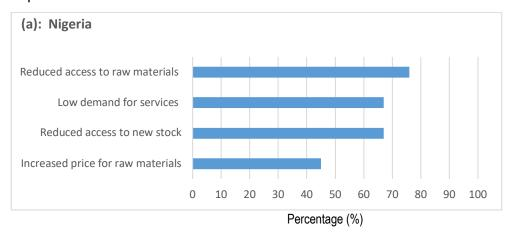
In Nigeria, agro-processors and private service providers faced low demand for grain milling (67%), as well as limited availability of input stocks (67%), processed grain products (73%), and processing raw materials (68%). During the lockout, agro-dealers faced constraints in obtaining inputs (67%), decreased stock levels (63%), and restricted access to input suppliers (85%) (Fig 3a). Private service supply and processing in Uganda decreased due to low demand (87%), expensive transportation (75%), and constrained working hours (37%) (Fig 3d). The impact of COVID-19 effects in Ethiopia was much less than the other countries largely

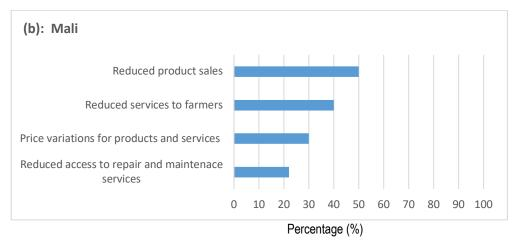




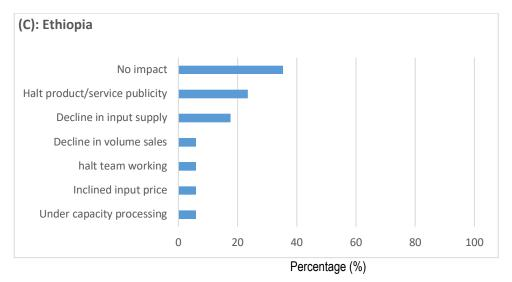
because in Ethiopia, there was partial lockdown, as compared to full lockdown in the other countries. Nevertheless, less than 20% of Ethiopian service providers reported a shortage and high cost of raw materials, affecting agro-processing capacity and grain sales. Transportation costs increased, forcing farmers to employ human and animal power, putting more burden on women and increasing labour drudgery. Agro-processors struggled with raw material shortages due to farmer movement restrictions and hoarding, while traders faced working capital deficits due to lack of credit access from financial institutions and thus unable to aggregate/retail agricultural products (Fig 3c).

The government's restrictive measures in Mali reduced market opening times, affecting all value chain actors (including. output traders, agro-dealers, processors and private service providers), leading to reduced business activities, particularly for input dealers (82%) and processors (50%), and affecting agricultural product availability (Fig 3b). Respondents found reduced access to raw materials in Nigeria (79%), product sales in Mali (55%), input supply decline in Ethiopia (19%), and low product demand in Uganda (90%) due to COVID-19, consistent with the overall impact of COVID-19 on extension services.









(d): Uganda

Low demand for services

Unreliable and high transport costs

Limited working hours

Training services halted

Farmers seek services on credit

0 20 40 60 80 100

Percentage (%)

Figure 3: Effect of COVID 19 on Post-harvest and handling (PHAP) Services (%)

Correlation analysis of the Stakeholder perceptions of the effects of COVID-19 Table 4 displays the Spearman Rho rank order correlation matrix findings on value chain activities and extension services during the COVID-19 pandemic, based on stakeholder survey perspectives. The perception study reveals a strong positive correlation between e-extension, labour availability, price fluctuations, and farming activity during COVID-19 pandemic. Education was positively and significantly correlated to Post-harvest and handling services, transportation, and gender, while negatively correlated to loan availability. Factors such as transportation, labor availability, price fluctuations, output market activity, loan availability, and food and nutrition security were significantly and positively correlated with COVID-19 awareness. Farming operations and respondents' food security were also strongly associated to labor availability, transportation, and output markets.; while credit access was positively and strongly correlated to postharvest handling services,





transportation, labour availability, price fluctuations and output markets. There seem to be a strong negative correlation between Gender and credit access as well as education and credit access. Morsy [30], points to the fact that worldwide, women's access to finance is disproportionately low, and in Africa, the gender gap in access to financial services is driven by women entrepreneurs' own self-perception. Similarly, the study revealed a negative correlation between extension services and education, as well as extension services and e-extension. Onyeaka *et al.* [31) examined the relationship between food security indicators (accessibility, availability, utilization, stability) and COVID-19 in Benin, Burkina Faso, Cameroon, Chad, Madagascar, Mali, Mauritania, Nigeria, and Senegal and found that a rise in COVID-19 levels negatively impacts all the 4 indicators of food security without exception. This study offers a bivariate perspective on the interactions between variables and suggests ways to improve the effectiveness of agricultural extension services during pandemics or other challenges. The linkages shows a public extension system which is not effective during a pandemic.

#### **Categorical regression analysis**

Table 5 presents strong associations between extension service provision and other factors across Ethiopia, Uganda, Nigeria, and Mali, as indicated by the categorical regression analysis. This study employed factors associated with food value chain and performed a multivariate regression analysis. The R2 value of the relationship between value chain variables and extension service delivery across Mali (0.485), Nigeria (0.621), Ethiopia (0.426), Uganda (0.529), and the combined countries (0.511) indicates that the variation of the dependent variables can account for 48.5% of the variation in the values of the independent variable (extension service delivery) in Mali, 62.1% in Nigeria, 42.6% in Ethiopia, 52.9% in Uganda, and 51.1% in the combined countries.

Factors such as gender, education, and output market were significant but negatively associated with extension services in Mali, while agricultural input activities had a significant but positive association in Mali. Food and nutrition security is positively associated and significant in Nigeria, while postharvest services, and output market activities are significant and positively associated with extension services in Uganda, while education is negatively associated with extension services in Uganda. The study indicates that in Ethiopia, extension service had a significant but a negative relations with postharvest services, and positive relationship with COVID-19 awareness. The data from all countries revealed that postharvest services, agricultural input activities, and food and nutrition security were the significant variables, with postharvest services negatively associated with extension service delivery. Conversely, it is believed that the direct effects of agricultural extension's paralysis—which primarily consists







of in-person training—were not yet evident at the time of the study, but it is evident that farmers were worried about it, which implies that many of them have high expectations on extension programs. Extension services give farmers access to capital-boosting inputs, such as information flows that can raise household livelihoods and productivity, which can result in food security for the family [18, 19, 20, 21, 22].

Research has shown that investments on extension services, particularly in developing nations, can raise farmers' incomes and enhance agricultural output [23]. Education fosters a good mental attitude for accepting new practices, particularly information- and management-intensive practices, according to research by Ragasa *et al.* [24] and Boehene [25]. It has also been shown to positively relate to the provision of extension services. According to Danso-Abbeam *et al.* [26], farm-specific characteristics, socioeconomic, institutional, and extension program factors were found to have a substantial impact on farmers' income and productivity. According to Sebaggala and Matovu [27], efforts must be made to enhance the quality of extension services that have a direct impact on productivity in order to increase the impact of extension on agricultural productivity, while Cawley *et al.* [29] show that extension had a positive influence on farm income engagement. On the other hand, Asres *et al.* [28] revealed that involvement in extension programs increased farm production among Three Peasant Associations in Ethiopia's Highlands.

#### CONCLUSION, AND RECOMMENDATIONS FOR DEVELOPMENT

The study highlights the immediate impact of COVID-19 pandemic on food systems, including input, production, distribution and consumption, and the more delayed impact on agricultural technology extension, based on the perceptions of the different actors in the food value chain. It highlights the need for better information, preventative measures, availability of credit services, extension services, and input/output markets. Agriculture Ministries warn of government-imposed limitations on crop productivity, but e-extension could help overcome these restrictions.

During the pandemic, farmers and value chain participants in target countries experienced restricted access to inputs, sales, and an inaccessible output market. Higher input prices, increased transaction costs, and delayed importation led to higher food prices, reduced food rations, and fewer daily meals. COVID-19 led to farm inaccessibility, lack of extension services and training, shortage of pre- and post-harvest handling services, and decreased demand for private service providers and agro-processors, resulting in lower loan deposits, repayments, and servicing.







The COVID-19 pandemic significantly impacted the food market and systems, potentially affecting food and nutrition security, price stability, supply chain, agricultural inputs, labor availability, and livelihoods of smallholder farmers. However, it can be assumed that while the impact of the restricted access to agricultural inputs from upstream food value chains was significant, the extent of the lockdowns in each country had varied effects and the impact of the subsequent prolonged downstream shrinkage in demand for agricultural products did not immediately become apparent in Ethiopia where there was partial lockdown.

What has become apparent with the spread of COVID-19 is the fragility of the food value chains and agricultural technology extension systems in African countries. More resilient food value chains and agricultural technology extension systems need to be built, which may include strengthening access to agricultural inputs, finance and postharvest services in rural areas and accelerating remote technology extension (digital solutions) using ICT. The study across the four countries recommend addressing the effects COVID-19's through building more resilient measures such as using e-extension, alternative extension delivery methods like WhatsApp groups, TV and radio use, local language manuals, and postharvest labor-saving technologies and services. This would help build the resilience of agricultural value chain actors in the event of COVID or any other pandemic or conflict that may occur in the future with related restrictions in the movement of people and goods. The SAA will continue "walking with the farmer" in Africa to introduce resilient measures that helps the African farmer to withstand shocks in the event of future disease outbreaks, climate change and conflicts.

#### **ACKNOWLEDGEMENTS**

We would like to thank the Sasakawa Africa Association (SAA) for sponsoring the study. We also recognize the significant support received from SAA Technical Coordinators and Program officers in carrying out the survey.





Table 1: Respondents by category and countries

Respondents Category	Ethiopia	Mali	Nigeria	Uganda	Total
Agro-processors & Private Service Providers	10	10	10	8	38
Extension Service (Extension/Development Agents)	26	15	14	11	66
Farmers	24	20	30	46	129
Financial Institutions	8	6	2	4	20
Input dealers (seeds, fertilizer and agro-chemicals)	13	11	5	7	35
Ministry of Agriculture & related Partners	4	17	3	8	32
Off-takers & Traders	13	10	19	6	48
Total	98	89	83	90	360

Table 2: Stakeholders' awareness level on COVID-19 and prevention measures (percentage responses)

Country	Stakeholders' Category	Hand washing	Social distancing	Avoid gatherings/ stay at home	Report suspected persons	Avoid touching eyes, nose and mouth	Hand sanitizer	V Wear Mask	Avoid Sneezing, coughing & spitting etiquettes
	Agro-Input dealers	100	100	20	60	70	NA	NA	NA
	Extension Agents	100	100	5	75	90	NA	NA	NA
pia	Farmers	100	100	4	39	89	NA	NA	NA
Ethiopia	Financial Service Providers	100	100	25	75	100	NA	NA	NA
	Off-takers	100	100	8	33	100	NA	NA	NA
	Processors	100	100	25	58	91	NA	NA	NA
Mali	Ministry of Agriculture Farmers Extension Agents Agro-processors and PSP Agro dealers Output traders Financial Institutions	100 100 100 90 91 80 83	100 86 100 100 73 60 83	NA NA NA NA NA NA	NA NA NA NA NA NA	100 76 100 0 55 10 33	NA NA NA NA NA NA	100 86 100 70 73 50 67	NA NA NA NA NA NA
	Agro-input Dealers	93	90	NA	NA	0	85	86	70
	Extension Agents	100	100	NA	NA	85	58	80	100
	Farmers	100	45	NA	NA	38	40	16	18
Nigeria	Financial Institutions	100	100	NA	NA	100	100	100	100
ž	MoA /ADPs	100	100	NA	NA	100	100	100	100
	Off-takers & Traders	82	56	NA	NA	50	100	28	65
	Private Service Provision and Processing	80	29	NA	NA	50	86	57	29
	Extension Agents	100	13	100	0	88	13	13	NA
	Farmers	95	64	21	2	10	2	5	2
da	Financial Institutions	100	100	NA	NA	100	NA	75	NA
Uganda	Input traders	100	86	29	NA	57	29	29	NA
	Off-takers	100	100	NA	50	100	NA	83	NA
	Private Service Provision	82	100	27	18	9	45	NA	NA





Table 3: Stakeholders' perceptions on the effect of COVID-19

	Ethiopia	Mali	Nigeria	Uganda
Overall agricultural sector				
Food and nutrition security	75	81	78	50
Labour availability and mobility	58	91	68	13
Input availability and access	41	100	92	75
Trainings for Farmers and EAs	75	77	84	75
Agricultural activities	86	92	100	100
Output markets	64	100	68	63
Limited access to credit	46	62	44	25
Effect of COVID-19 on farmers				
Access to extension	83	81	83.3	82.6
access to PHH	NA	52	71.4	23.9
Transportation	NA	100	95.2	52.2
Labour availability	75	90	90.5	63
Price changes	NA	67	95.2	76.1
Output markets	NA	100	92.9	82.6
Access to credit	NA	62	90.5	87
Access to farms	NA	52.4	88.1	NA
Food and nutrition security	75	81	81	71.7
Reduced farming activities	NA	81	67	NA
Access to inputs	90	76	72	NA
Agricultural input and product				
Delayed delivery of imported inputs	NA	40	54.2	33.3
Delayed payments by debtors	NA	60	63	16.7
Increased cost of business	NA	82	55.6	16.7
Increased prices	18	30	67	16.7
Limited sales	NA	40	81	66.7
Scarcity of inputs/lack of access to supply	NA	91	85	100.0
Limited stock/shortage of inputs	55	46	63	66.7
Transport	36	40	66	NA
Lack of access to loans	18	70	30	NA
Out of stock	NA	46	80	16.7
Extension service provision				
Limited monitoring/technical support to farmers	42.3	81	92	75
Suspended activities (trainings, demonstrations, data collection)	51.3	67	60	33
Inability to facilitate input delivery/distribution	5.7	100	NA	20



AFRICAN JOURNAL OF FOOD, AGRICULTURE, NUTRITION AND DEVELOPMENT	scholarly, peer review Volume 24 No March 2024	o. 3	× 2	PUBLISHED BY  AFRICAN SCHOLARLY SCIENCE COMMUNICATIONS  TRUST ISSN 1684 5374
Increased cost of service delivery	NA	71.4	90	25
Output markets				
Increased input & Post Harvest Handling materials pric	es NA	NA	23	12
Scarcity of produce	15	60	60	67
Increase food prices and other essentials	15	20	48	45
Limited market access due to ban of weekly markets	8	20	51	81
Access to finance				
Decline on debtors	NA	65	69	80
Decline on savers/deposits	40	70	89	NA
Poor loan servicing	30	67	67	60
Suspension of loan disbursement	20	60	58	40
Deficit in Ioanable funds	10	67	62	20
Constrained credit flow	NA	10	72	60
Effects on Off-takers' output markets				
Closure of business	NA	55	51.0	33.3
High transport	7.7	40	NA	66.7
Scarcity of produce	15.4	60.0	56.0	100.0
Limited stock	NA	40.0	48.0	83.3
Price variation	15.4	20.0	33.2	100.0
increased sales	15.4	10	44.6	NA
Decline in income	38.5	70	52	NA
Lack of access to loans	7.7	70	NA	NA



Table 4: Spearman's rho correlations analysis matrix for extension services and value chain activities during COVID 19 (n=125)

	Postharvest & handling services	Transportation	Labour availability	Price changes	Output Markets	Credit access	Food and nutrition security	Farming activity	e-extension	Gender	Age	Education	Awareness of COVID-19	Extension services
Postharvest & Handling Services	1.000	.144	.176*	.035	.020	.308**	001	003	.042	007	.264**	.295**	007	.225*
Transportation		1.000	.427**	.293**	.630**	.226*	.474**	.399**	.138	115	.000	.195*	.359**	.069
Labour availability			1.000	.318**	.331**	.216*	.466**	.493**	.268**	146	050	.061	.392**	.007
Price changes				1.000	.308**	.206*	.194*	.144	.198*	059	.015	028	.430**	.011
Output Market					1.000	.325**	.515**	.424**	.114	105	.020	041	.507**	.027
Credit access						1.000	.282**	008	.135	237**	036	222 <sup>*</sup>	.414**	.331**
Food & Nutrition Security							1.000	.280**	012	099	114	.056	.430**	024
Farming activity								1.000	.191*	137	018	.074	.027	031
e-extension									1.000	007	056	.060	001	189*
Gender										1.000	.262**	.261**	163	132
Age											1.000	.131	031	.105
Education												1.000	162	251**
Awareness of COVID-19													1.000	.137
Extension services														1.000





Table 5: Categorical regression analysis of relationships between extension service delivery and other variables across Mali, Uganda, Nigeria and Ethiopia during COVID-19 Pandemic

Variable	Mali	Nigeria	Ethiopia	Uganda	All countries				
	(Beta (Bootstrap Estimate of Std. Error)).								
Postharvest handling & services	145(.386 )	.288(.226 )	159(.101) *	.324(.096)***	440(.285 )*				
Input market	.340(.157 ) **	054(.304)	174(.113 )	.195(.132)	.489(.273)*				
Output market	377(.121 ) ***	268(.233 )	.129(.287)	.381(.181 )**	.134(.239 )				
Credit access	.424(.401)	.194(.157)	.070(.169)	.002(.133)	080(.347 )				
Food & Nutrition security	220(.306)	.710(.191 ) ***	.258(.267)	103(.180 )	.686(.333 ) ***				
Gender	139(.089 ) *	.139(.413 )	348(.263)	152(.125 )	026(.040 )				
Age	144(.186 )	.108(.121 )	.157(.183)	152(.167)	034(.079 )				
Education	264(.151 ) **	061(.145 )	270(.181 )	185(.086 ) **	058(.046)				
Awareness of COVID-19	.085(.165 )	128(.128 )	.178(.064 ) ***	.166(.129 )	008(.100 )				
Multiple R	0.697	0.788	0.653	0.727	0.715				
R Square	0.485	0.621	0.426	0.529	0.511				
Adjusted R Square	0.297	0.522	0.270	0.421	0.487				
Ftest	2.57	6.268	2.725	4.934	22.053				
Pvalue	0.00	0.00	0.002	0.00	0.00				





#### **REFERENCES**

- 1. **UNCTAD.** COVID-19: A threat to food security in Africa. 2020 <a href="https://oecd-development-matters.org/2020/08/11/covid-19-a-threat-to-food-security-in-africa/">https://oecd-development-matters.org/2020/08/11/covid-19-a-threat-to-food-security-in-africa/</a> Accessed August 2023.
- 2. **Chen K** If coronavirus disrupts staple crop production the impact of food security could be grave. 2020. The Telegraph.
- 3. **Nkanjeni U** 'SA shoppers ignore pleas to stop panic buying and stockpiling.' 2020 The Times Live.
- 4. **Beltrami S** How to minimize the impact of coronavirus on food security. The World Food Programme. 2020 Insight. <a href="https://insight.wfp/how-to-minimize-the-impact-of-coronavirus-onfood-security-be2fa7885d7e">https://insight.wfp/how-to-minimize-the-impact-of-coronavirus-onfood-security-be2fa7885d7e</a> Accessed November 2023.
- 5. **Hall B** Coronavirus and the Implications for Food Systems and Policy. AGRILINKS. 2020 <a href="https://www.agrilinks.org/post/coronavirus-and-implications-food-systems-and-policy">https://www.agrilinks.org/post/coronavirus-and-implications-food-systems-and-policy</a> Accessed February 2022.
- 6. **Worldometer dashboard.** Coronavirus update (live). <a href="https://www.worldometers.info/coronavirus/#countries">https://www.worldometers.info/coronavirus/#countries</a> <a href="https://africacenter.org/spotlight/mapping-risk-factors-spread-covid-19-africa/">https://africacenter.org/spotlight/mapping-risk-factors-spread-covid-19-africa/</a> Accessed March 5, 2024.
- 7. **Africa CDC.** Africa CDC Dashboard. <a href="https://africacdc.org/covid-19/">https://africacdc.org/covid-19/</a> Accessed May 5, 2023.
- 8. **Bovaird JA and KA Kupzyk** Sequential Design. **In:** Encyclopedia of Research Design. Neil J. Salkind, ed. Thousand Oaks, CA: Sage, 2010.
- 9. **McMullen CK, Ash JS, Sittig DF, Bunce A, Guappone K and R Dykstra** Rapid assessment of clinical information systems in healthcare setting: an efficient method for time-pressed evaluation. *Methods Inf Med.* 2011; **50**: 299–307.
- Yongsatianchot N and S Marsella Computational models of appraisal to understand the person-situation relation, Chapter 19 - Editor(s): Dustin Wood, Stephen J. Read, P.D. Harms, Andrew Slaughter, Measuring and Modeling Persons and Situations, Academic Press. 2021; 651-674, https://doi.org/10.1016/B978-0-12-819200-9.00005-3





- Given LM (eds) Rapid Assessment Process In: The SAGE Encyclopedia of Qualitative Research Methods. 2008. <a href="https://dx.doi.org/10.4135/9781412963909.n365">https://dx.doi.org/10.4135/9781412963909.n365</a>
- 12. **Holdsworth LM, Safaeinili N and M Winget** Adapting rapid assessment procedures for implementation research using a team-based approach to analysis: a case example of patient quality and safety interventions in the ICU. *Implementation Sci.* 2020; **15(12)**. <a href="https://doi.org/10.1186/s13012-020-0972-5">https://doi.org/10.1186/s13012-020-0972-5</a>
- 13. International Food Policy Research Institute. As COVID-19 spreads, no major concern for global food security. IFPRI 2020. <a href="https://www.ifpri.or/blog/covid-19-spreads-no-major-concernglobal-food-security-yet">www.ifpri.or/blog/covid-19-spreads-no-major-concernglobal-food-security-yet</a> Accessed October 2023.
- 14. **OECD.** OECD Policy Responses to Coronavirus (COVID-19) Food Supply Chains and COVID-19: Impacts and Policy Lessons. 2 June 2020. <a href="https://www.oecd.org/coronavirus/policy-responses/food-supply-chains-and-covid-19-impacts-and-policy-lessons-71b57aea/">https://www.oecd.org/coronavirus/policy-responses/food-supply-chains-and-covid-19-impacts-and-policy-lessons-71b57aea/</a> Accessed October 2023.
- 15. **World Trade Organization**. Responding to the COVID-19 Pandemic with Open and Predictable Trade in Agricultural and Food Products, 14 May 2020, WT/GC/208/Rev.1; G/AG/30/Rev.1.
- 16. **AFAAS.** Videos for Farmers; Innovative Tool for Agricultural Extension Advisory Service Delivery. 2020. <a href="https://www.afaas-africa.org/videos-for-farmers-innovative-tool-for-agricultural-extension-advisory-service-delivery/Accessed September 2023.">https://www.afaas-africa.org/videos-for-farmers-innovative-tool-for-agricultural-extension-advisory-service-delivery/Accessed September 2023.</a>
- 17. **AESA.** Is COVID crisis a tipping point for transformational changes in digital extension? <a href="https://www.aesanetwork.org/blog-125-is-covid-crisis-a-tipping-point-for-transformational-changes-in-digital-extension/">https://www.aesanetwork.org/blog-125-is-covid-crisis-a-tipping-point-for-transformational-changes-in-digital-extension/</a> Accessed September 2023.
- 18. **Leonard DK** Reaching the Peasant Farmer: Organization, Theory, and Practice in Kenya. Chicago: University of Chicago Press 1977.
- Garforth C Reaching the rural poor: A review of extension strategies and methods. In Progress in Rural Extension and Community Development, Vol. I. G.E. Jones and M.J. Rolls (eds.), New York: Wiley. 1982.





- 20. **Jarrett FG** Sources and Models of agricultural innovation in developed and developing countries. *Agricultural Administration*. 1985; **18(4):** 217-234.1986. <a href="https://doi.org/10.1016/0309-586X(85)90092-5">https://doi.org/10.1016/0309-586X(85)90092-5</a>
- 21. **Feder G, Just RE and D Zilberman** Adoption of agricultural innovations in developing countries: A survey. *Economic Development and Cultural Change*. 1986; **33(2)**: 255-298.
- 22. **Roberts N** (ed.). Agricultural Extension in Africa, Proceedings of a World Bank Symposium, Eldoret, Kenya, June 20, 1984. The World Bank, Washington, D.C. 1989.
- 23. **Anderson JR and G Feder** Agricultural extension: Good intentions and hard realities. *The World Bank Research Observer.* 2004; **19(1):** 41-60.
- 24. **Ragasa C, Ulimwengu J, Randriamamonjy J and T Badibanga** Factors affecting performance of agricultural extension: Evidence from Democratic Republic of Congo. *The Journal of Agricultural Education and Extension*. 2016; **22(2):** 113-143.
- 25. **Boahene K** Innovation adoption as a socio-economic process: The case of the Ghanaian cocoa industry. Published doctoral thesis. Amsterdam: Thesis Publishers 1995.
- 26. **Danso-Abbeam G, Ehiakpor DS and R Aidoo** Agricultural extension and its effects on farm productivity and income: insight from Northern Ghana. *Agric. & Food Secur.* 2018; **7:74**. <a href="https://doi.org/10.1186/s40066-018-0225-x">https://doi.org/10.1186/s40066-018-0225-x</a>
- 27. **Sebaggala R and F Matovu** Effects of Agricultural Extension Services on Farm Productivity in Uganda. AERC Research Paper 379 African Economic Research Consortium, Nairobi June 2020.
- 28. **Asres E, Nohmi M, Yasunobu K and A Ishida** Effect of Agricultural Extension Program on Smallholders' Farm Productivity: Evidence from Three Peasant Associations in the Highlands of Ethiopia. *Journal of Agricultural Science*. 2013; **Vol. 5, No. 8**: 163-181 2013.





- 29. Cawley AP, Heanue K, O'Donoghue C and M Sheehan The Impact of Extension Services on Farm Level Outcomes: An Instrumental Variable Approach. Paper presented at the 150th EAAE Seminar "The spatial dimension in analyzing the linkages between agriculture, rural development, and the environment" Jointly Organised between Scotland's Rural College (SRUC) and Teagasc Scotland's Rural College, Edinburgh, Scotland October 22-23, 2015.
- 30. **Morsy H** Access to Finance: Why Aren't Women Leaning In? Women are self-selecting out of the African credit market. March 2020, Finance and Development, Pp 52-53

  <a href="https://www.imf.org/en/Publications/fandd/issues/2020/03/africa-gender-gap-access-to-finance-morsy#:~:text=In%20Africa%2C%20the%20gender%20gap,to%20finance%20is%20disproportionately%20low Accessed December 2023.</a>
- 31. Onyeaka H, Tamasiga P, Nkoutchou H and AT Guta Food insecurity and outcomes during COVID-19 pandemic in sub-Saharan Africa (SSA). *Agric.* & Food Secur. 2022; 11(56). https://doi.org/10.1186/s40066-022-00394-1

